

# **User Guide Standards**

**ePaper Display Handling Notice** 

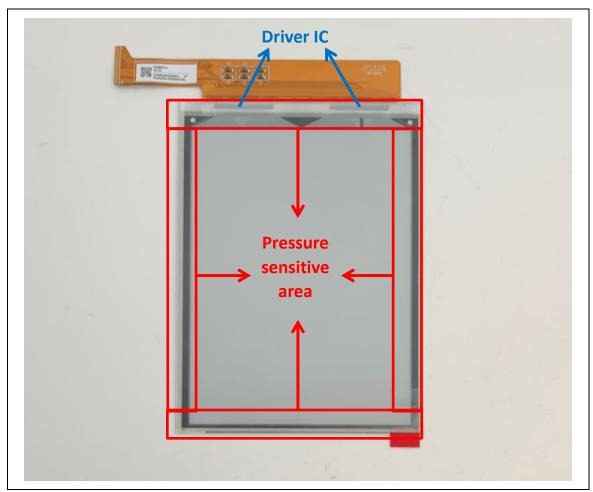
# **Table of Contents**


1	1.1"	~13.3" ePaper Display Handling Notice	1	
	(1)	ATTENTION:	1	
2	39.6	' Prism Display Handling Notice	2	
	(1)	ATTENTION:	2	
3	31.2"	' / 42" ePaper Display Handling Notice	3	
	(1)	ATTENTION:	3	
	(2)	Tool:	3	
4	Cont	act Information	5	
5	Legal Information			

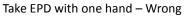
# 1 1.1" ~13.3" ePaper Display Handling Notice


# (1) ATTENTION:

- DO NOT touch the pressure sensitive area and Driver IC.
- DO NOT take with single hand.
- Take the panel side with both hands.







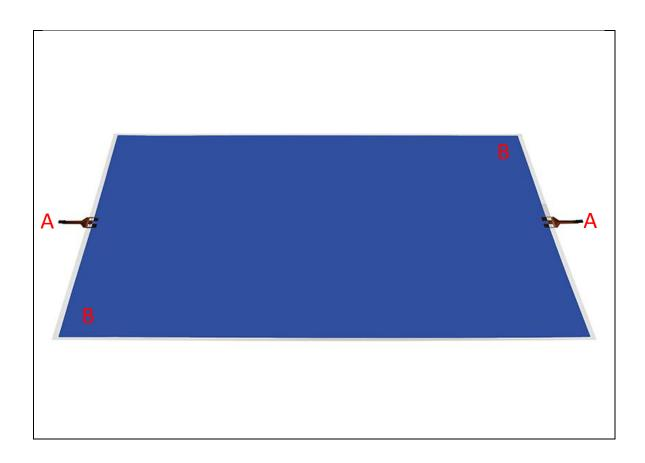


Take EPD with both hands-Correct

# 2 39.6" Prism Display Handling Notice

# (1) ATTENTION:

- Make sure the top SPS Prism both side connector of Y-tail not interfere the other Ytail of next pcs SPS Prism as below position "A" of picture.
- Take the position "B "of the panel with both hands, slowly and make sure just pickup 1 pcs SPS prism.




# 3 31.2" / 42" ePaper Display Handling Notice

# (1) ATTENTION:

- Do not suggestion take panel without Jig, it's easily bending the panel.
- Do not banding the COF.





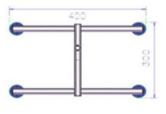
# (2) Tool:

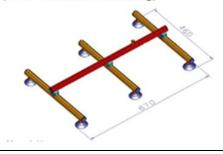
- The panel is bigger, it's not easy take by hand, We do not suggestion take panel without Jig.
- Jig information:

Company: 洋業有限公司 Contact Windows : 蘇筱期 E mail : <u>mimisu106@gmail.com</u>


Mobile:0913955595 TEL: 886-62071873 FAX: 886-62071283

For 31.2": Product name: 50"吋無動力吸盤 雙迴路 抗靜電吸盤 (400\*300) For 42" Product name: 6片式吸盤 雙迴路 抗靜電吸盤 (尺寸460x670 重量1050g)






• Put the Jig on the panel and make sure the suction cup could sucks the panel.



# • Pick up the panel





# • Push the button for release suction



#### 4 Contact Information

For more information, please visit

http://www.eink.com

For sales office addresses, please visit

http://www.eink.com/contact\_sales.html

# 5 Legal Information

#### Definitions

The document is a draft version only. The content is still under internal review and subject to formal approval which may result in modifications or additions. E Ink does not give any representations or warranties as to the accuracy or completeness of information included herein and shall have no liability for the consequences of use of such information.

#### Right to make changes

E Ink reserves the right to make changes to information published in this document, including without limitation specifications and product descriptions, at any time and without notice.

#### Suitability for use

Products described in this document are intended for development purposes only and comes without any warranty. E Ink accepts no liability for inclusion and/or use of E Ink products in commercial products or applications and therefore such inclusion and/or use is at the customer's own risk. In no event shall E Ink be liable for any direct, indirect, incidental, special, exemplary, or consequential damages (including, but not limited to, procurement of substitute goods or services; loss of use, data, or profits; or business interruption) however caused and on any theory of liability, arising in any way out of the use of the software.

#### Applications

Applications that are described herein for any of these products are for illustrative purposes only. E Ink makes no representation or warranty that such applications will

be suitable for the specified use without further testing or modification.

#### • No offer to sell or license

Nothing in this document may be interpreted or construed as an offer to sell products that is open for acceptance or the grant, conveyance or implication of any license under any copyrights, patents or other industrial or intellectual property rights.

#### Trademarks

Notice: All referenced brands, product names, service names, and trademarks are the property of their respective owners.

### Revision History

Version	Date	Pag	Description	Author
0.1	2019/09/01		Initial	Debby